







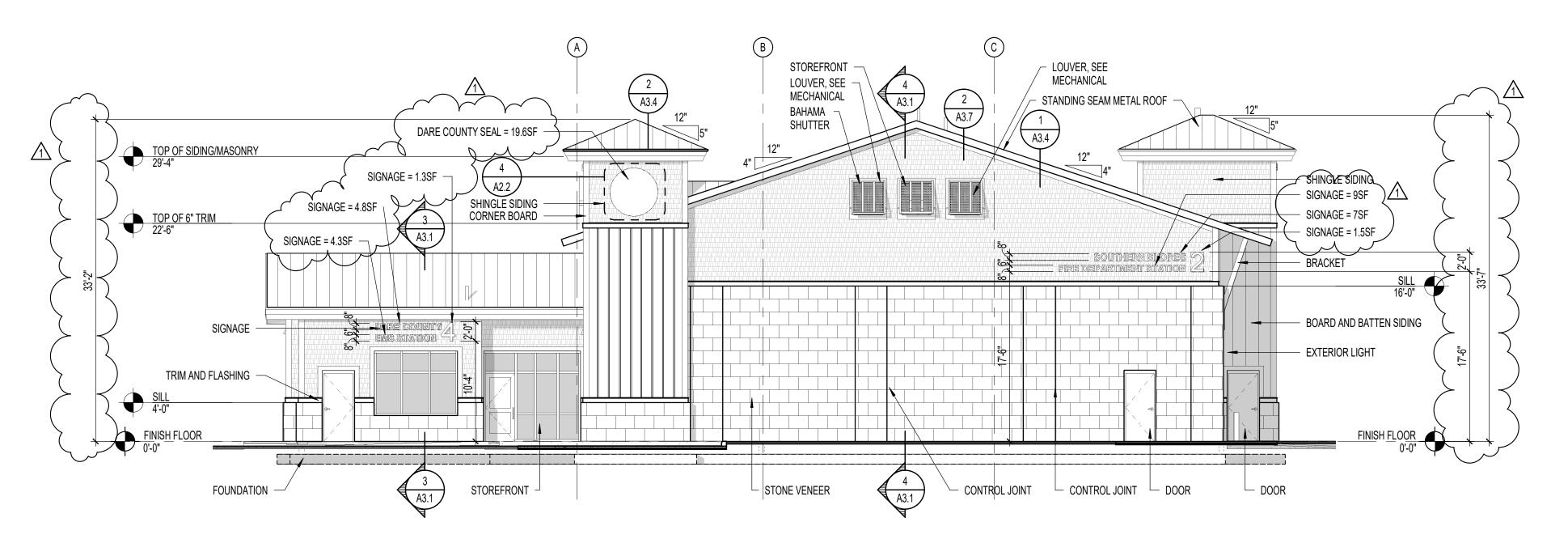
GENERAL NOTE: Prior to construction start. Contractor shall verify & be responsible for all Dimensions.

12/7/22 - TOWN REVIEW

EXTERIOR ELEVATIONS

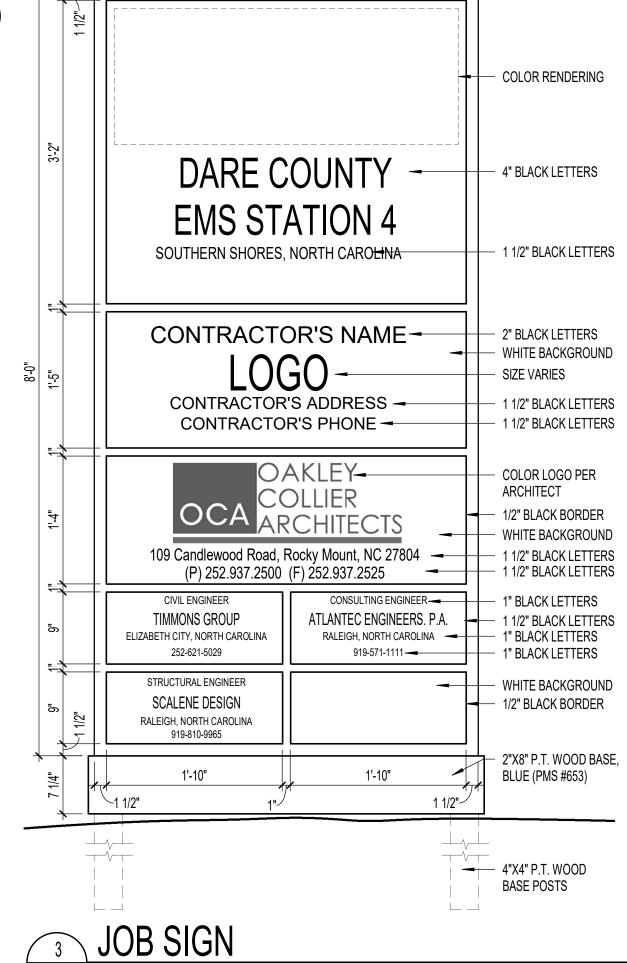
FOUR-FOLD BAY DOOR

REAR ELEVATION A2.2 1/8" = 1'-0"



LEFT SIDE ELEVATION A2.2 1/8" = 1'-0"

FACING STREET	ELEVATION	CONTENT	AREA (SF)	FACING STREET	ELEVATION	CONTENT	AREA (SF)	FACING STREET	ELEVATION	CONTENT	AREA (SF
TACING STREET	LLLVATION	CONTENT	ANEA (OI)	TAOING STILLT	LLLVATION	CONTENT	AINLA (OI)	TAOINO STILLET	LLLVATION	CONTENT	AINEA (OI
DOGWOOD TRAIL	FRONT	STATION	3 SF	NC-12 (DUCK RD)	LEFT SIDE	SOUTHERN SHORES	7 SF	N/A FACES REAR PROPERTY LINE	REAR	STATION	3 SF
		4	5.3 SF			FIRE DEPARTMENT STATION	9 SF			4	5.3 SF
		DARE COUNTY	4.5 SF			2	1.4 SF				
		EMS STATION	4.3 SF			DARE COUNTY SEAL	19 SF				
		4	1.4 SF			DARE COUNTY	4.8 SF				
						EMS STATION	4.3 SF				
						Δ	1.3 SF				



3'-9"

1 1/2"


NOTE: SIGN IS DOUBLE SIDED



SIGN NOTES

1. COORDINATE SIGN INSTALLATION AND ATTACHMENT WITH SIDING.

- 2. PROVIDE FLASHING ALONG TOP EDGE. 3. SIGN SHALL BE SAND BLASTED CEDAR IN THICKNESS PER SIGN MANUFACTURER. 4. SIGN SHALL BE FULL COLOR WITH ALL
- COMPONENTS PAINTED. 5. COLORS SHALL MATCH LOGOS AND SEAL IMAGES PROVIDED BY OWNER. ALLOW FOR EIGHT COLORS PER SIGN.
- 6. ALL NON EXPOSED TO VIEW SURFACES SHALL SHALL BE PRIMED. ANCHORAGE AND ATTACHMENT SHALL BE DESIGNED BY THE SIGN MANUFACTURER.
- 8. BASE PLATE SHALL BE 1" THICK MINIMUM FOR DIRECT ATTACHMENT MOUNT. 9. BASE PLATE AND SIGN FACE CAN BE SEPARATE PIECES.



EXT-DARE COUNTY SEAL A2.2 3/4" = 1'-0"

DARE COUNTY
EMS STATION 4
28 E DOGWOOD TRAIL
SOUTHERN SHORES, NC 27949





GENERAL NOTE: Prior to construction start. Contractor shall verify & be responsible for all Dimensions.

12/7/22 - TOWN REVIEW

9-21-22 21032 Sheet No. Checked By TDO

EXTERIOR ELEVATIONS